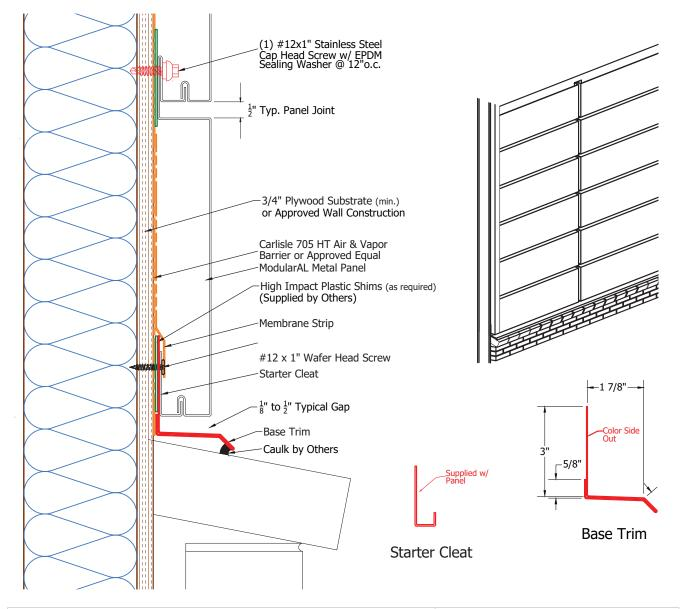


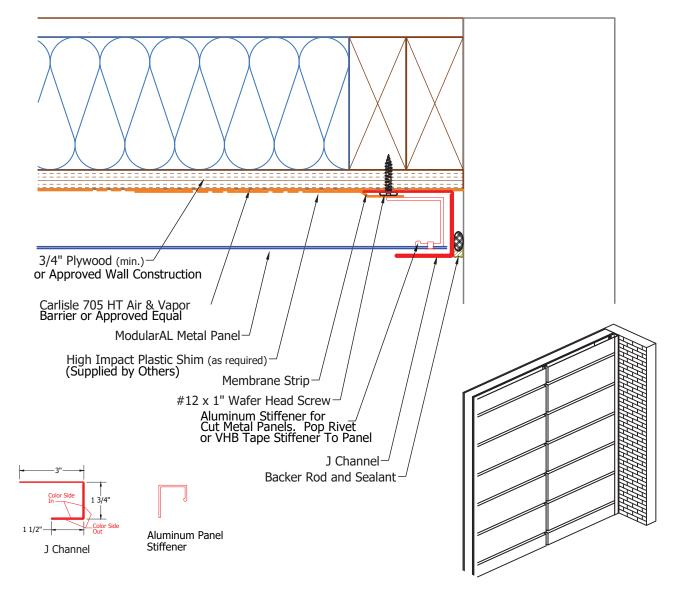
- Shims Are Not Required For Metal Panel Unless There Are Imperfections In Wall Construction.
- If Imperfections, Use High Impact Plastic Shims.
- (Standard Wall Construction Deviation is Less Than 1/4" In 20'-0" In All Directions).



JOB NAME	NOTES
DATE	
CONTRACTOR	



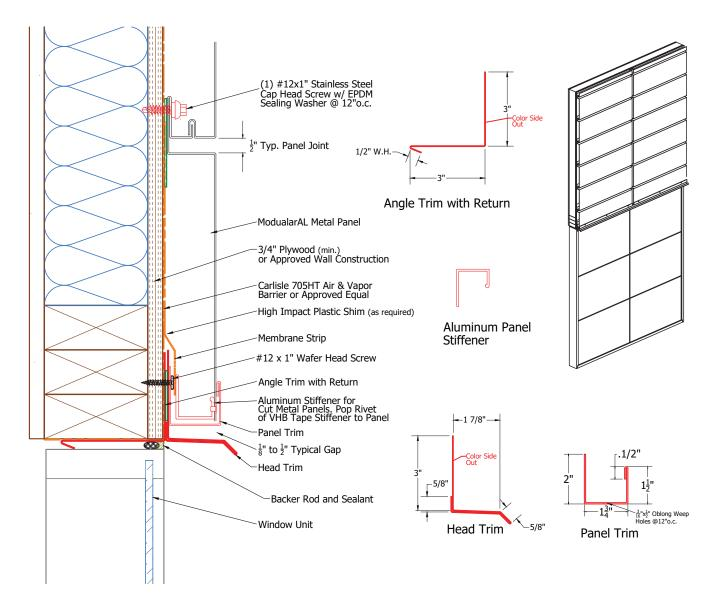
- Shims Are Not Required For Metal Panel Unless There Are Imperfections In Wall Construction.
- If Imperfections, Use High Impact Plastic Shims.
- (Standard Wall Construction Deviation is Less Than 1/4" In 20'-0" In All Directions).



JOB NAME	NOTES
DATE	
CONTRACTOR	



- Shims Are Not Required For Metal Panel Unless There Are Imperfections In Wall Construction.
- If Imperfections, Use High Impact Plastic Shims.
- (Standard Wall Construction Deviation is Less Than 1/4" In 20'-0" In All Directions).

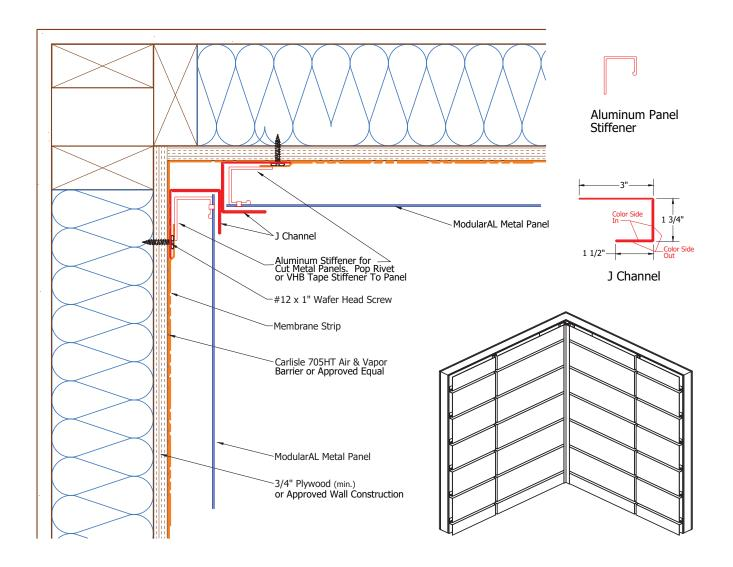


JOB NAME	NOTES
DATE	
CONTRACTOR	



### **Inside Corner Detail**

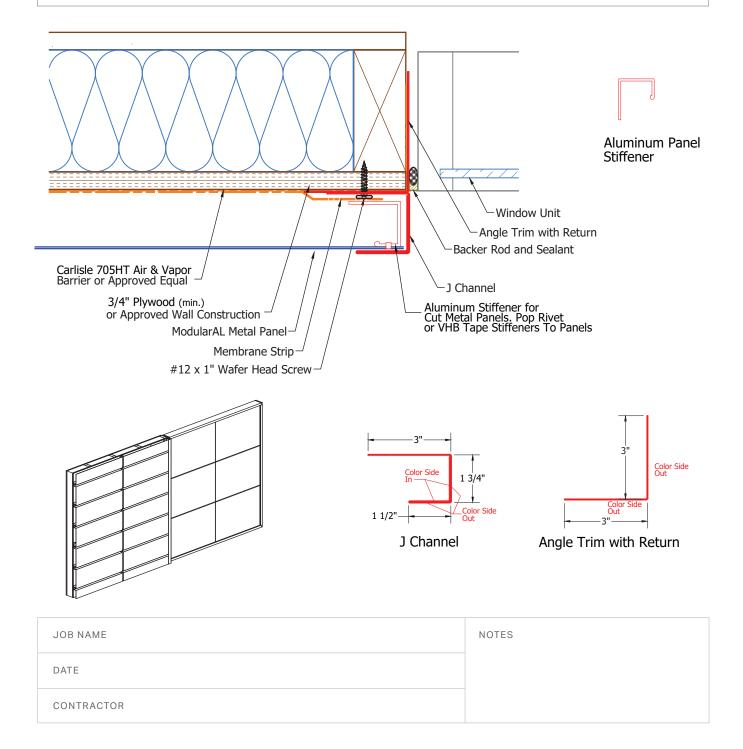
- Shims Are Not Required For Metal Panel Unless There Are Imperfections In Wall Construction.
- If Imperfections, Use High Impact Plastic Shims.
- (Standard Wall Construction Deviation is Less Than 1/4" In 20'-0" In All Directions).



JOB NAME	NOTES
DATE	
CONTRACTOR	



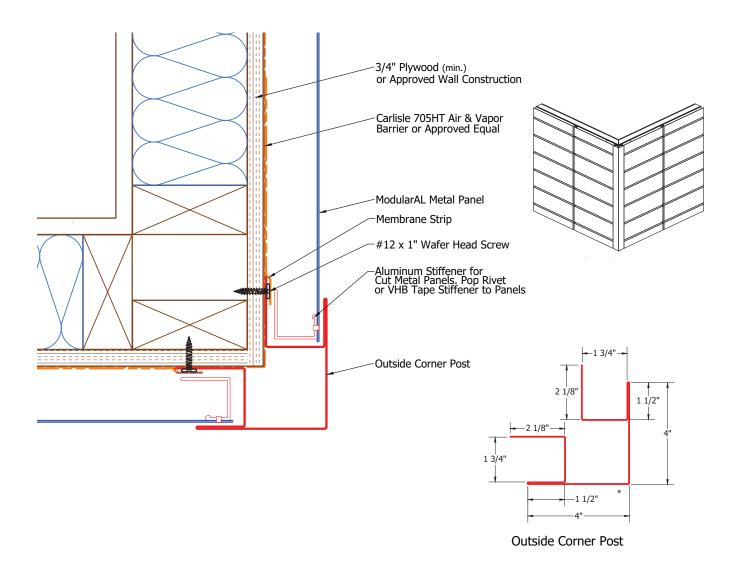
- Shims Are Not Required For Metal Panel Unless There Are Imperfections In Wall Construction.
- If Imperfections, Use High Impact Plastic Shims.
- (Standard Wall Construction Deviation is Less Than 1/4" In 20'-0" In All Directions).





## **Outside Corner Detail Option #1**

- Shims Are Not Required For Metal Panel Unless There Are Imperfections In Wall Construction.
- If Imperfections, Use High Impact Plastic Shims.
- (Standard Wall Construction Deviation is Less Than 1/4" In 20'-0" In All Directions).

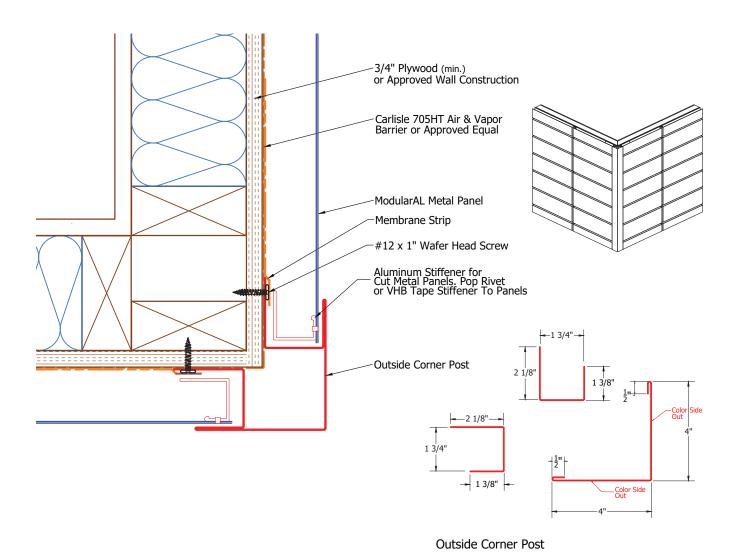


JOB NAME	NOTES
DATE	
CONTRACTOR	



# **Outside Corner Detail Option #2**

- Shims Are Not Required For Metal Panel Unless There Are Imperfections In Wall Construction.
- If Imperfections, Use High Impact Plastic Shims.
- (Standard Wall Construction Deviation is Less Than 1/4" In 20'-0" In All Directions).



JOB NAME NOTES

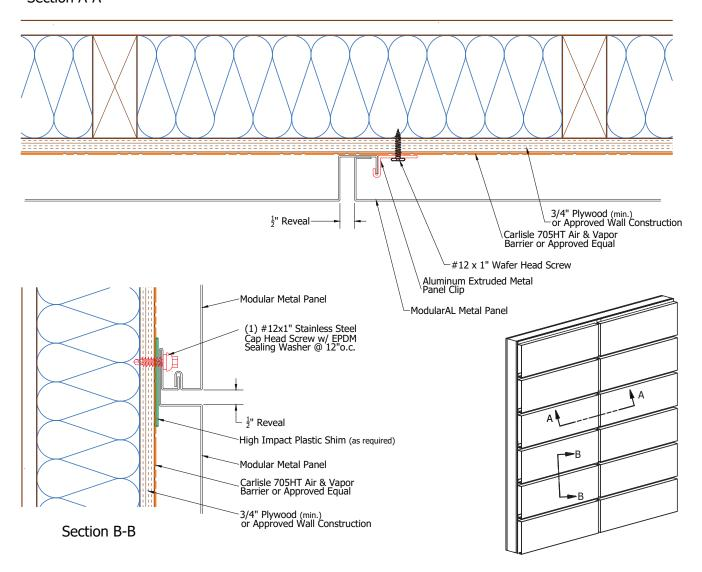
DATE

CONTRACTOR



- Shims Are Not Required For Metal Panel Unless There Are Imperfections In Wall Construction.
- If Imperfections, Use High Impact Plastic Shims.
- (Standard Wall Construction Deviation is Less Than 1/4" In 20'-0" In All Directions).

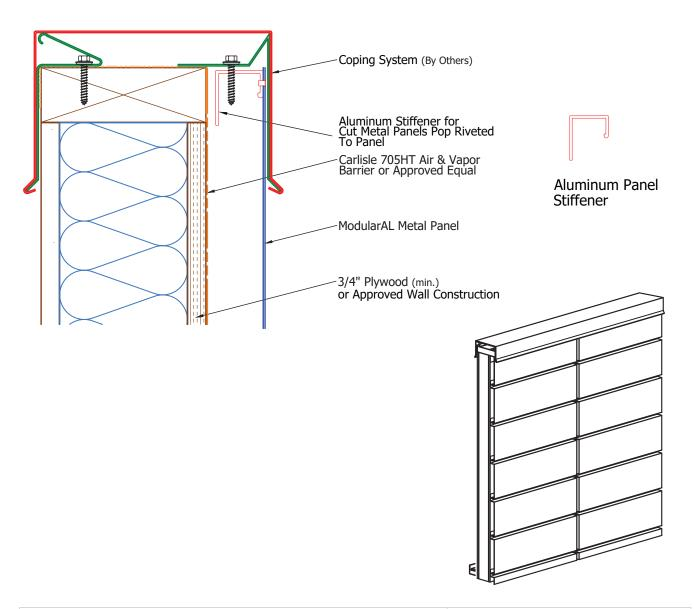
### Section A-A



JOB NAME	NOTES
DATE	
CONTRACTOR	



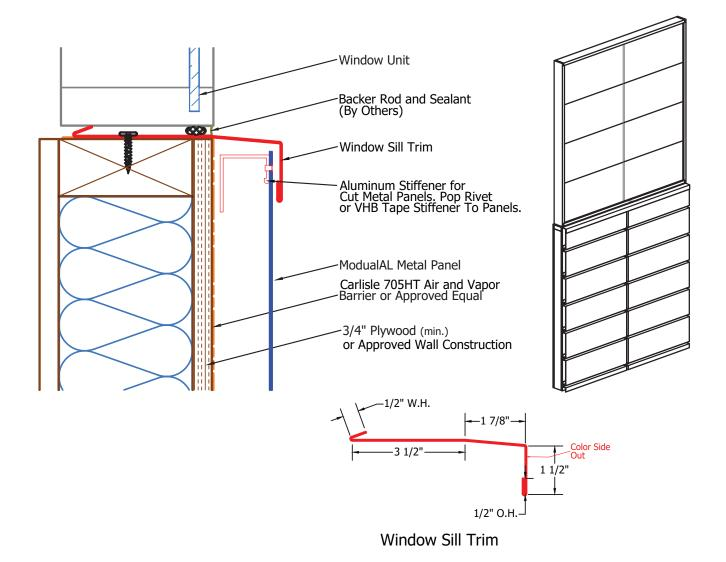
- Shims Are Not Required For Metal Panel Unless There Are Imperfections In Wall Construction.
- If Imperfections, Use High Impact Plastic Shims.
- (Standard Wall Construction Deviation is Less Than 1/4" In 20'-0" In All Directions).



JOB NAME	NOTES
DATE	
CONTRACTOR	



- Shims Are Not Required For Metal Panel Unless There Are Imperfections In Wall Construction.
- If Imperfections, Use High Impact Plastic Shims.
- (Standard Wall Construction Deviation is Less Than 1/4" In 20'-0" In All Directions).



JOB NAME	NOTES
DATE	
CONTRACTOR	